

Date:	Project:
Prepared for:	Туре:

LED Emergency Remote Head

# LED EMERGENCY REMOTE HEAD

SINGLE HEAD | DOUBLE HEAD



Comments:

LED Emergency Remote Head (Single Head) EM1-1-2W-V1











LED Emergency Remote Head (Double Head) EM1-2-4W-V1

### **SPECIFICATIONS**

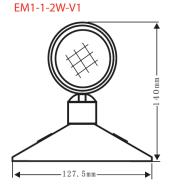
Designed for Use with Emergency Battery Units Surface-Mount Adjustable Tilt & 180° Rotation Input Voltage: 5-12VDC IP40 - Suitable for Damp Locations Functioning Temperature: 5°C to 30°C

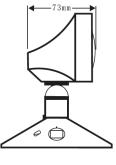
### **AVAILABILITY**

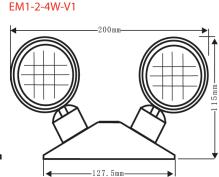
Single-Head / Double-Head 5000K 5-12VDC

\*This icon indicates a STOCK item:
Look for this Same Day Shipping icon below in
'Ordering Information' for products that ship on
the same day (orders placed before 3pm)
from Montreal, Quebec or Calgary, Alberta

### **DIMENSIONS**







### ORDERING INFORMATION

SERIES	HEADS	POWER (WATTS)	LUMENS	COLOR TEMPERATURE	MODEL NUMBER
EMERGENCY LED REMOTE HEADS	SINGLE-HEAD	2W	250	5000K	EM1-1-2W-V1
	DOUBLE-HEAD	4W	2 X 250	5000K	EM1-2-4W-V1



Date:	Project:
Prepared for:	Type:

**Emergency** Remote Head

Comments:

# **LED EMERGENCY** REMOTE HEAD

SINGLE HEAD | DOUBLE HEAD



LED Emergency Remote Head (Single Head) EM1-1-7W-V1













LED Emergency Remote Head (Double Head) EM1-2-14W-V1

EM1-2-14W-V1

### **SPECIFICATIONS**

Designed for Use with **Emergency Battery Units** Surface-Mount Adjustable Tilt & 180° Rotation Input Voltage: 6-12VDC IP40 - Suitable for Damp Locations Functioning Temperature: 5°C to 30°C

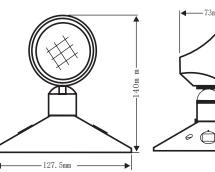
### **AVAILABILITY**

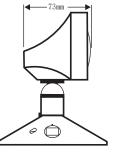
Single-Head / Double-Head 6000K-6500K 6-12VDC

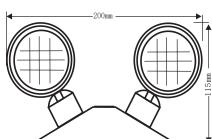
\*This icon indicates a STOCK item: Look for this Same Day Shipping icon below in 'Ordering Information' for products that ship on the same day (orders placed before 3pm) from Montreal, Quebec / Calgary, Alberta

## **DIMENSIONS**

EM1-1-7W-V1







### ORDERING INFORMATION

SERIES	HEADS	POWER (WATTS)	LUMENS	COLOR TEMPERATURE	MODEL NUMBER
EMERGENCY LED REMOTE HEADS	SINGLE-HEAD	7W	440	6000K-6500K	EM1-1-7W-V1
	DOUBLE-HEAD	14W	2 X 440	6000K-6500K	EM1-2-14W-V1